

OEM pressure sensors for refrigeration technology Model P3308

Standard output: 4...20 mA; or 0...10 VDC; 0,5...4,5 VDC; 3-wire system or

2-wire system 3-wire system



Description

Robustness and long-term stability during operation are the strengths of this compact pressure sensor for refrigeration technology. The technical specifications and attractive price level of these sensors make them ideal for OEM applications.

High chemical resistance against usual refrigerants as well as condensation tightness under hardest operating conditions characterises this compact pressure sensors. Welded connections between pressure cell and process connection require no sealing elements and make the measuring system particularly resistant to mechanical shock and vibration. The compact design makes these sensors interesting for space critical applications.

With a wide variety of electrical and mechanical process connections the pressure sensor provides the optimal solution to different applications in the refrigeration technology.

A protection rate IP69K can be achieved with moulded cable connection.

The pressure sensor complies with electromagnetic compatibility requirements (EMC) as per EN 61326.

Features

- O Wetted parts of stainless steel
- O High alternating load resistance
- O High chemical resistance
- O Condensation tightness
- O No internal sealing elements
- O For dynamic and static load measurements
- O Customised pin configuration possible
- O RoHS-conform

Measuring ranges

Gauge pressure 0...6 bar bis 0...60 bar

Applications

Compressors, coagulant Condensor, chillers

Model: P3308

tecsis GmbH Carl-Legien Str. 40 D-63073 Offenbach / Main Tel.: +49 69 5806-0

Sales National Fax: +49 69 5806-170 Sales International Fax: +49 69 5806-177 e-Mail: info@tecsis.de Internet: www.tecsis.de DE 703 a

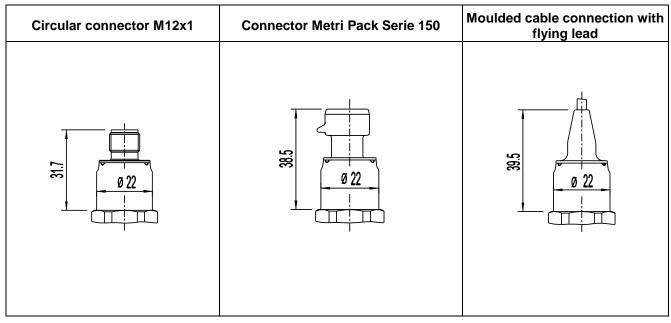
Technical data

Model		P3308				
Pressure type	positive or negative					
- measuring ranges [bar]	06 bar to 060 bar -17 bar					
	-19 bar 030 bar other measuring ranges on request					
- overrange limit [bar]	\leq 40 bar 2 x; >40 bar 1,6 x					
- burst pressure [bar]	6 x					
Sensor element	thin film					
Ausgangssignal	420 mA 2-wire system					
	010 VDC 3-wire system 0,54,5 VDC ratio. 3-wire system					
Accuracy	\leq 2,0% of F. S ¹⁾					
Stability annual	≤ 0,3 (at reference condition)					
Material						
case	Stainless steel					
medium wetted parts	Stainless steel Highly resistive, fibreglass- enforced plastic(PBT GF 30)					
Pressure connection	7/16-20 UNF-2A 7/16-20 UNF Schrader female screw thread G1/4 B acc. to EN 837 1/4 NPT 1/8 NPT					
Electrical connection	Circular connection M12x1 (4-pin) (IP 67) Connector Metri Pack Serie 150 flying lead 1m other electrical connection on request					
Power supply / load	Power supply	Maximum load R _A				
420 mA	730 VDC	R _A ≤ (U _B – 7V) / 0,02 A				
010 V	1430 VDC	$R_A > 10 \text{ kOhm}$				
0,54,5 V ratiometric	5 ± 0,5V	$R_A > 4,5 \text{ kOhm}$				
Reponse time	\leq 5ms inside of 10% bis 90% of range					
RoHS-conformance	yes					
CE-conformity	2004/108/EG transient emissions (Group 1, Class B) and immunity according to EN61326 Emission					
Electrical protections						
Short-circuit protection	Sig+ towards 0V					
Reverse polarity protection	U _{B+} towards 0V					
Overvoltage protection	36 VDC					
Temperature influence						
Zero point	typ. ≤ 0,5% / 10K					
Span	≤ 0,3% / 10K					
Temperatures of Compensated temperature range	-2580°C					
Storage	-2580°C					
Medium	-4080°C					
Ambience	-2580°C					
Wight	ca. 0,08					

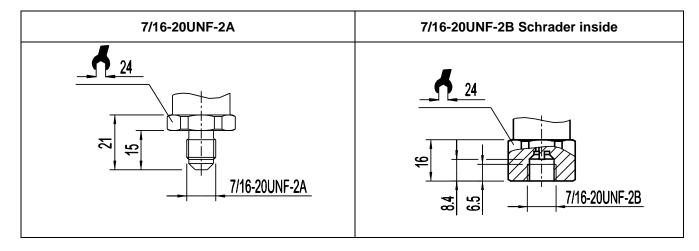
1) Including non-linearity, hysteresis, zero point and full scale error (corresponds to error of measurement according to IEC 61298-2)

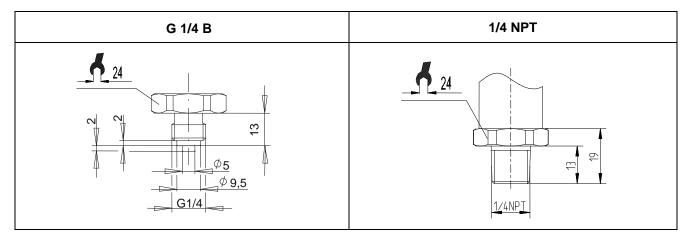
Dimensions (mm)

Case



Pressure connections

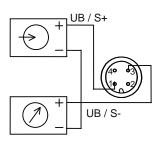




Electrical connections

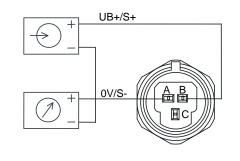
2- wire systems

Circular connector M12x1

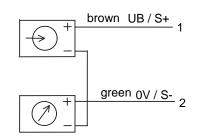


E-033

Connector Metri Pack 150



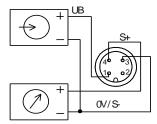
Moulded cable connection with flying lead

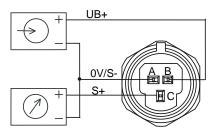


3- wire systems

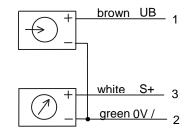
Circular connector M12x1

Connector Metri Pack 150





Moulded cable connection with flying lead



Connection table for connector or moulded cable connection with flying leads

	420 mA (2-wire system)			010VDC (3-wire system)		
	Conector M12x1	connector Metri	Flying lead	connector M12x1	connector Metri	Flying lead
Supply: UB+	1	В	brown	1	В	brown
Supply: 0V	3	А	green	3	A	green
Signal: S+		-	-	4	С	white
Signal: S-		-	-	3	A	green

Ordering informations

- 1. Model
- 2. Measuring range
- 3. Signal output
- 4. Options